



12" Ceramic Woofer

Program Power 450 W Rated impedance 8 Ohm

12"- 320 mm Nominal diameter

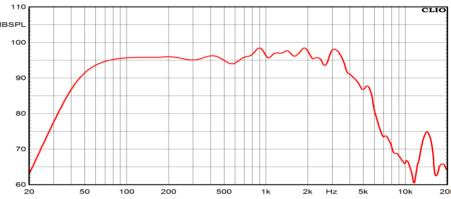
Sensitivity (2,83V/1m) 97,5 dB Voice coil diameter 2 in - 50 mm

50-4000 Hz Frequency Range

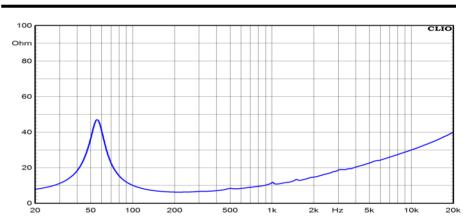
SPECIFICATIONS

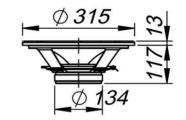
Nominal Diameter		12''- 320 mm
Rated Impedance		8 Ohm
Nominal Power Handling ¹		220 W
Program Power ²		450 W
Sensitivity ³		97,5 dB
Frequency Range ⁴		50-4000 Hz
Minimum Impedance		-
Basket Material		Aluminum
Magnet Material		Ferrite
Cone Material		Doped cellulose fiber
Cone Shape		Exponential
Surround		Nomex Fabric
Suspension		Nomex Fabric
Voice Coil Diameter		2 in - 50 mm
Voice Coil Winding Material		Copper
Voice Coil Length		13,5 mm - 0,53 in
Voice Coil Former Material		Aluminum
Connection type		-
Ferrofluid		No
Magnetic Gap Height		8 mm - 0,31 in
Max. Peak to Peak Excursion		-
Efficiency Bandwidth Product EBP		112
Recommended Loading		Vented Box
Volume / Tuning frequency		60 Lt (dm³) - 2,119 cuft / 50 Hz
Maximum recommended frequency		-
Version - Part Code	8 Ohm	PFXI12.50W
	4 Ohm	PFXI12.50W-4

FREQUENCY RESPONSE CURVE 6



FREE AIR IMPEDANCE CURVE 7





T/S PARAMETERS 8 Ohm

Resonance frequency	Fs	55 Hz
DC Resistance	Re	5,5 Ohm
Mechanical Q Factor	Qms	3,87
Electrical Q Factor	Qes	0,49
Total Q Factor	Qts	0,44
BI Factor	BI	13,9 Tm
Effective Moving Mass	Mms	50 g
Equivalent Cas air loaded	Vas	70 lt (dm³) - 2,47 cuft
Suspension Compliance	Cms	-
Effective Piston Diameter	D	264 mm - 10,39 in
Effective piston area	Sd	547 cm ² - 84,79 sq in
Max. Linear Excursion ⁵	Xmax	5 mm - 0,2 in
Voice Coil Inductance @ 1kHz	Le	0,95 mH
Half-space Efficency	უ0	2,7 %

MOUNTING AND SHIPPING INFORMATION

Overall Diameter	315 mm - 12,4 in
Baffle Cutout Diameter	282 mm - 11,1 in
Flange and Gasket Thickness	13 mm - 0,51 in
Total Depth	130 mm - 5,12 in
Bolt Circle Diameter	295 mm - 11,61 in
Bolt Holes Quantity and Diameter	8 / 7 mm - 0,28 in
Net Weight	3,75 Kg - 8,26 lb
Shipping Units	1 Pc

NOTES

- ¹ Nominal power is determined according to AES2-1984 (r2003) standard.
- ² Program Power is defined as 3 dB greater than the Nominal rating.
- Sensitivity represents the averaged value of acoustic output as measured on the forward central axis of cone, at distance 1m, when connected to 2,83V sine wave test signal.
 Frequency range is given as the band of frequencies delineated by the lower and upper limits where the output level drops by 10 dB below the rated sensitivity in half space environment.
- 5 Linear Math. Xmax is calculated as (Hvc-Hg)/2 + Hg/4 where Hvc is the coil depth and Hg is the gapdepth.
- ⁶ Frequency response curve In the range above 150 Hz is measured on infinite baffle conditions and simulated as per recommended loading in the range below 150 Hz.

⁷ Impedance curve is measured in free air conditions at small signals.